

Office of the Privacy Commissioner

KPI TREND REPORT - October 2020

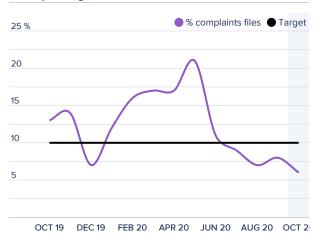
Prepared 23 November 2020

Complaints received



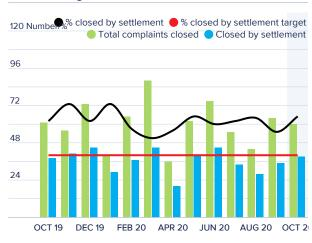
To show the trend in complaints received on a monthly basis across the year. $% \label{eq:complaints}$

% complaints greater than 6 mths old



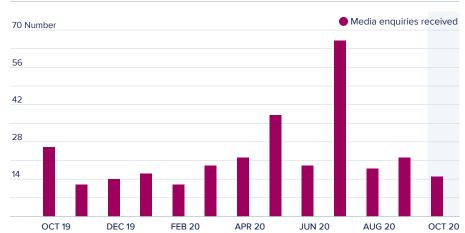
To show the % of complaints work in progress greater than 6 months old against target.

Closure through settlement



To show the number and % of files closed through settlement between the parties.

Media Enquiries received



To show the number of media enquiries by month.

Policy files closed by category 50 Numbers of files Proposals Submissions IS/IM files Office projects 40 20 10

APR 20

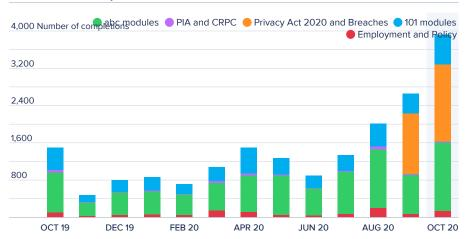
JUN 20

AUG 20

To show the number of policy files that have been completed during the month. The categorisation of these is as per the SPE.

FEB 20

On-line module completions



Number of monthly completions of e-learning modules.

Visits to the website

OCT 19

DEC 19



To show the number of visitors to the website on a monthly basis over the past 12 months.

Breach notifications



This shows the trend in breach notifications relating to public, non-profit and private entities.